

# **Specifications**

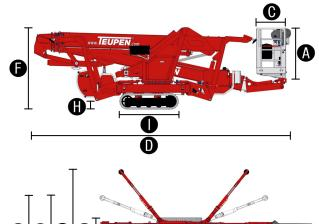
MEASUREMENTS	Metric	US
Working height, max.	23,00 m	74 ft 10 in
Horizontal outreach with 200 kg	11,20 m	36 ft 8 in
Up-and-over clearance, max.	11,50 m	37 ft 9 in
Platform height (A)	1,10 m	3 ft 7 in
Platform length (B)	1,42 m	4 ft 8 in
Platform width (C)	0,70 m	2 ft 3 in
Length, overall <b>(D)</b>	6,20 m	20 ft 4 in
Length without basket <b>(E)</b>	-	-
Height, travelling position (F)	1,97 m	6 ft 6 in
Width, min. (G)	0,98 m	3 ft 3 in
Ground clearance, max. (H)	0,40 m	1 ft 3 in
Track (L x W) (I)	1,45 m x 0,20 m	4 ft 9 in x 7¾ in
Length outrigger footprint standard (J)	4,53 m	14 ft 10 in
Width outrigger footprint standard (K)	4,33 m	14 ft 3 in
Length footprint one side narrow (L)	5,98 m	19 ft 7 in
Width footprint one side narrow (M)	3,42 m	11 ft 3 in
Width footprint both sides narrow (N)	2,58 m	8 ft 6 in
Outrigger plate Ø	0,18 m	7 in

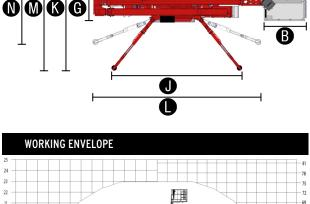
PD 0 D I OTIVITY	M 1 *	LIC
PRODUCTIVITY	Metric	US
Basket capacity	200 kg	441 lbs
Movable Jib	-	-
Basket rotation	180°	180°
Turret rotation	360°	360°
To be jacked up on ground slope of	16,7°/30,0 %	16.7°/30.0 %
Height and width track adjustment	23/45 cm	9/17¾ in
Gradeability, max.	16,7°/30,0 %	16.7°/30.0 %
Slope angle	15,5°/27,0 %	15.5°/27.0 %
Travel speed	1,3 km/h	0.8 mph

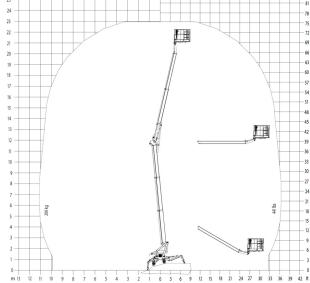
WEIGHT	Metric	US
Total weight	2990 kg	6592 lbs
Live load in travelling position	4,02 kN/m²	84.0 psf
Live load in working position	1,78 kN/m²	37.2 psf
Point load per outrigger plate, max.	22,4 kN	5036 lbf

POWER		
Standard power sources (Electric and combustion engine)	1) Electric: EU: 230 V, 12,9 A, 2,2 kW US: 115 V, 19.3 A, 1.6 kW 2) Diesel: Kubota Z 602 (10,8 kW/14,5 hp)	
Optional power sources	1) Electric: 400 V 2) Battery: 48 V	
Fuel tank capacity Diesel engine	12,0 I 3.17 gal	









### STANDARDS COMPLIANCE



EN ISO 9001



ANSI A92.5-2006 CSA B354.1-04 EN 280:2001

Product specifications are subject to change without notice or obligation. Photographs and drawings in this document are for illustrative purposes only. Refer to the appropriate Operator's Manual for instructions on the proper use of this equipment. Failure to follow the appropriate Operator's Manual when using our equipment or to otherwise act irresponsibly may result in serious injury or death. The only warranty applicable to our equipment is the standard written warranty applicable to the particular product and sale and we make no other warranty, expressed or implied. Products and services listed may be trademarks, service marks or trade-names of Teupen Maschinenbau GmbH and/or its subsidiaries in the U.S.A. and many other countries. "Teupen", "Access redefined" and "LEO Series" are registered Trademarks of Teupen GmbH in the United States of America and many other countries. Version 2014-A © 2014 Teupen Maschinenbau GmbH.



# **Features**

#### TRACK CHASSIS

- Powerful track drive with hydraulic braking system
- Precise maneuvering over sensitive electrohydraulic cable remote control
- Rubber tracks with specially arranged profile providing optimum grip
- White, non-marking rubber tracks
- Height- and width adjustable track chassis

#### **STABILISATION**

- Fully-hydraulic, automatic levelling system with outrigger/stabiliser setup monitoring
- Variable stabiliser/outrigger system with one-side or both-sides narrow setup option
- Wear resistent, anti-friction PVC outrigger/stabiliser feet

#### **BOOM SYSTEM**

- Telescoping upper- and lower booms, trapezium-shaped with Teflon sliding blocks
- All functions are available from one control panel
- Electric-proportional controls with intuitive operator guidance
- Robust, lockable control panel with integrated operation function
- Self-levelling platform with fully-hydraulic levelling system
- Corner-mounted, 180° turnable basket for extra flexibility
- Boom rotation via high-performance slew ring, worm gear and hydraulic motor
- Resting support system prevents incorrect positioning of boom in transport bracket

### POWER SOURCES

- 230 V electric motor (EU), 115 V electric motor (US)
- Kubota diesel engine Z602 with electronically regulated engine control
- Start-Stop switch of combustion engine in the basket

#### PRODUCTIVITY, SAFETY, QUALITY

- 230 V (EU), 115 V (US) power outlet in the basket
- Ergonomically shaped basket with eyelets for safety belts and tool tray
- Lockable storage box for cable remote control
- High-quality paint in RAL 3020 (red)
- Hydraulic emergency lowering over hand pump
- Cables and hoses are safely routed through the boom structure
- lacktriangle Biodegradable hydraulic oil
- Lock valves hydraulic return valves directly on all hydraulic cylinders
- Relief valves protecting the hydraulic system from too high pressures
- Protective covers for oil-tank, emergency controls and connecting cables and hoses
- Protective covers for electric housing, ground control panel and telescopic cylinder
- Easily removable covers for optimal accessibility
- Hour meter
- Complete second control box on the chassis and error analysis with display
- Fuzzy IV control technology



#### OPTIONS

- Custom paintwork, one colour, according to RAL scheme (except metallic coatings, signal- or special colors)
- Custom paintwork, two colours, according to RAL scheme (except metallic coatings, signal- or special colors)
- Hydraulically height- und width-adjustable track chassis instead of the mechanically height- and width-adjustable track chassis
- 400 V electric drive instead of 230 V (115 V (US)) electric drive
- Electric emergency lowering (12 kg/24 lbs additional weight)
  This option can not be combined with the battery drive
- Battery drive 28 V\*\* instead of Diesel engine
  This option can not be combined with the electric emergency lowevering
- 2 headlights on engine unit
- \*\* When using the Low trailer is this option not possible to keep total weight below the permissable gross laden weight of 3,5t.

#### **ACCESSORIES**

- Outrigger/Stabiliser pad (450 x 400 x 40 mm/1 ft 5 in x 1 ft 4 in x 1½ in)
- Lockable storage frame for outrigger/stabiliser pads (additional weight: 4 kg/9 lbs)
- 4 outrigger/sliding pads (650 x 220 x 60 mm/2 ft 2 in x 9 in x
- Track mat (2000 x 800 x 15 mm/6 ft 6 in x 3 ft 3 in x ½ in)
- Safety harness
- 2 protective track covers, made of high-quality polypropylene fabric
- Tree package consisting of:
  - Protective cover hydraulic tank
  - Protective cover ground control panel
  - Covers on piston rod (outrigger/stabiliser) cylinders
- 4 covers on piston rod (outrigger/stabiliser) cylinders (additiolnal weight: 10 kg/22 lbs)

#### **TRAILERS**

■ Tandem Low Platform trailer (aluminium) including 4 tension belts (length 3,50 m/11 ft 6 in) Permissable total weight: 3500 kg/7,716 lbs
Tandem rubber-sprung axle: 3500 kg/7,716 lbs
Net weight: approx. 430 kg/948 lbs
Wheels 155/70/R12 ET20, Lighting fitting according to EU directives

# Enquiries from Europe, Asia, Middle East & Africa:

Corporate Headquarters

**Teupen Maschinenbau GmbH** Marie-Curie-Str. 13 48599 Gronau, Germany

phone +49 2562 8161-0 fax +49 2562 8161-888 mail@teupen.com

www.teupen.com

## America: US Office

Teupen USA, Inc. 10701 Southern Loop Blvd. Pineville, NC 28134, USA phone (704) 248-9871 fax (704) 248-9889 infousa@teupen.com www.teupen.com/us

**Enquiries from North & South**